# Memories of Economic Justice: Distributive Politics and the Arab Uprisings

## Broad Patterns in Arab State Formation, 1940s-1960s

- The rise of dominant single-party, ruling party governments and their monarchical equivalents;
- New, post-independence constitutions that enshrined interventionist and redistributive principles in the basic laws;
- A wave of agrarian reform programs to redress inequalities in the rural economy (esp. in Egypt, Syria, Algeria, Iraq);
- Sweeping nationalizations of industry, banking, insurance, and trade in the late 1950s and early 1960s, producing a dramatic expansion in the scale of public sectors;
- The introduction of state-corporatist models of associational and trade union governance (see slide 3);
- The consolidation of import-substitution industrialization as a strategy for establishing domestic industrial sectors;
- Programs for state provision of social services, including education, housing, health care, food subsidies, and other benefits.

#### Government Share as Percentage of GDP, 1960-2005 (Source: World Bank)

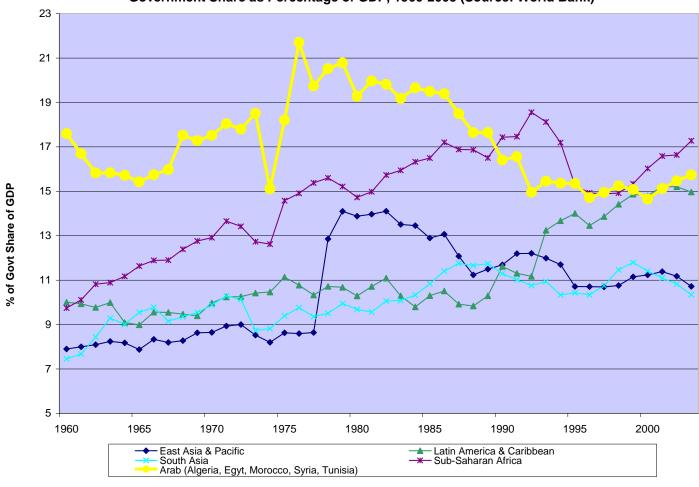
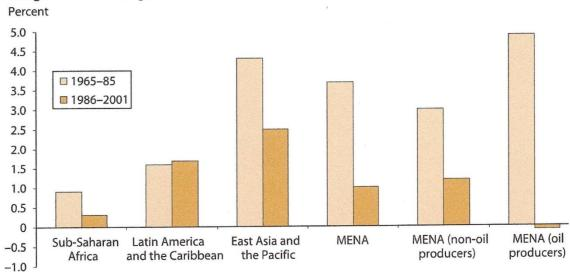


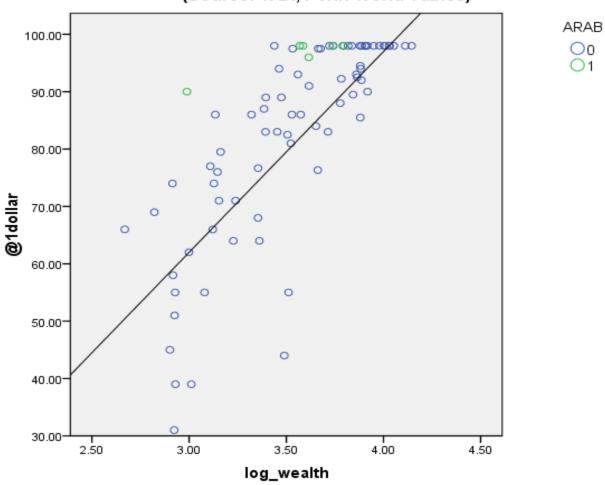
FIGURE 2.4





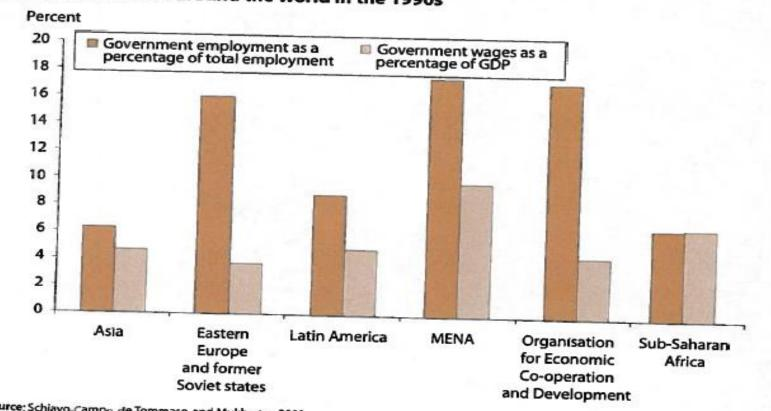
Note: Non-oil producers are Egypt, Jordan, Morocco, Syria, and Tunisia; oil producers are Algeria, Kuwait, Oman, and Saudi Arabia. Source: World Bank 2003h.

#### Percentage of the Population Livings Above \$1/ Day versus Per Capita GDP (Source: WDI, Penn World Tables)



#### FIGURE 4.5

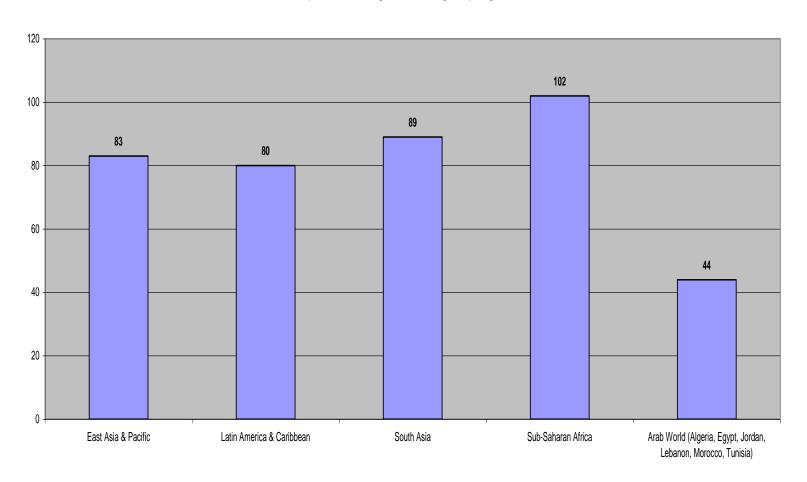
#### Size of Government around the World in the 1990s



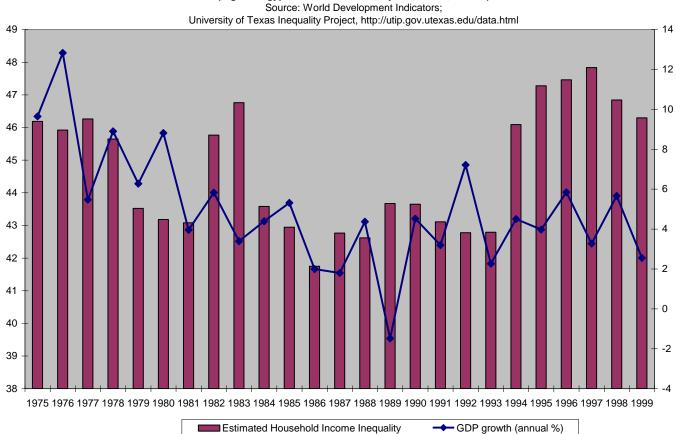
Source; Schiavo-Campo, de Tommaso, and Mukherjee 2003.

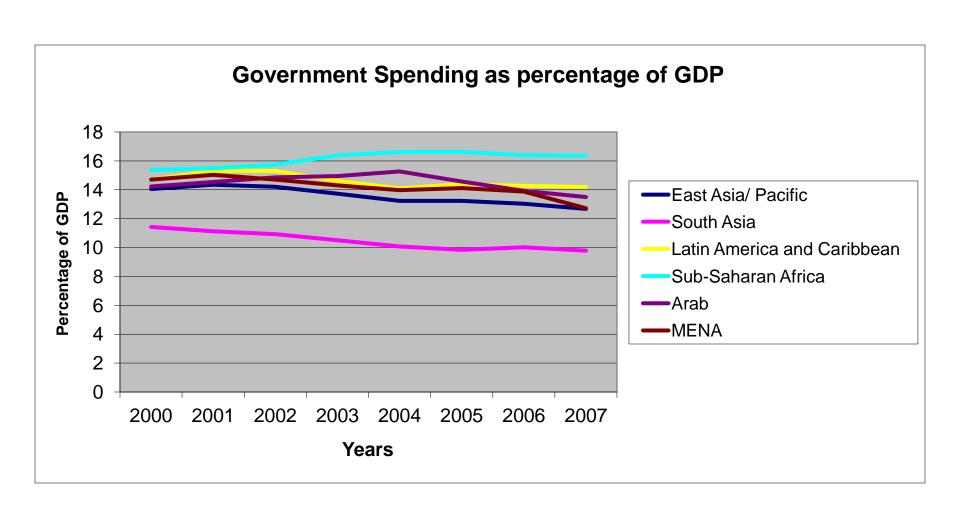
#### Number of Privatized Firms by Region, 2000-2005

Source: World Bank, http://rru.worldbank.org/Privatization/Region.aspx?regionid=436&view=number

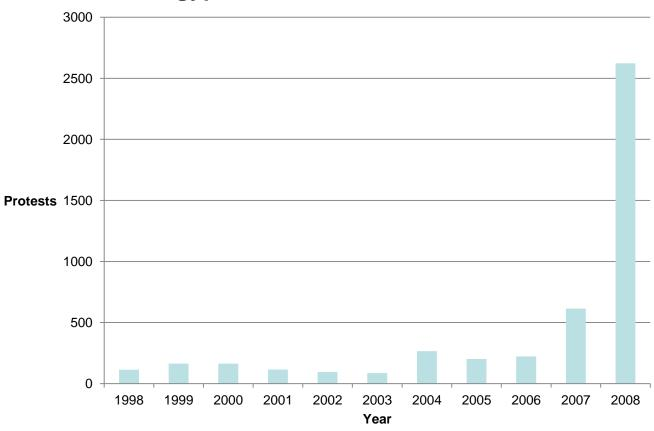


#### GDP Growth and Income Inequalty in the Arab World (Algeria, Egypt, Jordan, Morocco, Syria, Tunisia, Yemen)





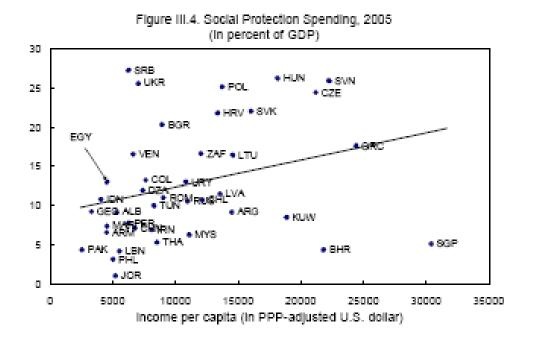
#### Egyptian Protests, 1998-2008



Joel Benin, *Justice for All: The Struggle for Workers Rights in Egypt* (Solidarity Center, 2010), pp.17-18

#### Redistributive Legacies: Egypt Social Protection Spending 2005

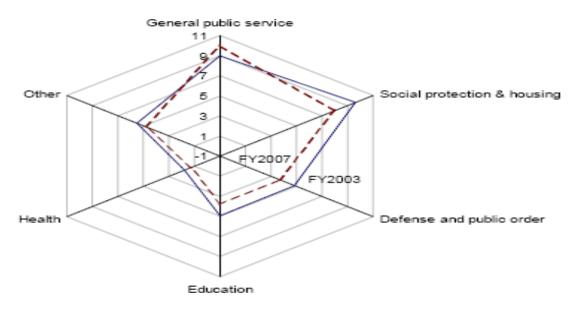
(IMF Country Report No. 07/381; 2007)



### Decline of Redistribution in Egypt 2003-2007

(IMF Country Report No. 07/381; 2007)

Figure III.5. Egypt: Composition of the Expenditure Adjustment, FY2003-07 (In percent of GDP)



Sources: Egyptian authorities; and Fund staff estimates. Data refer to the central government.