

### The Journey to Fiscal Recovery



### Respond

Stem the bleeding

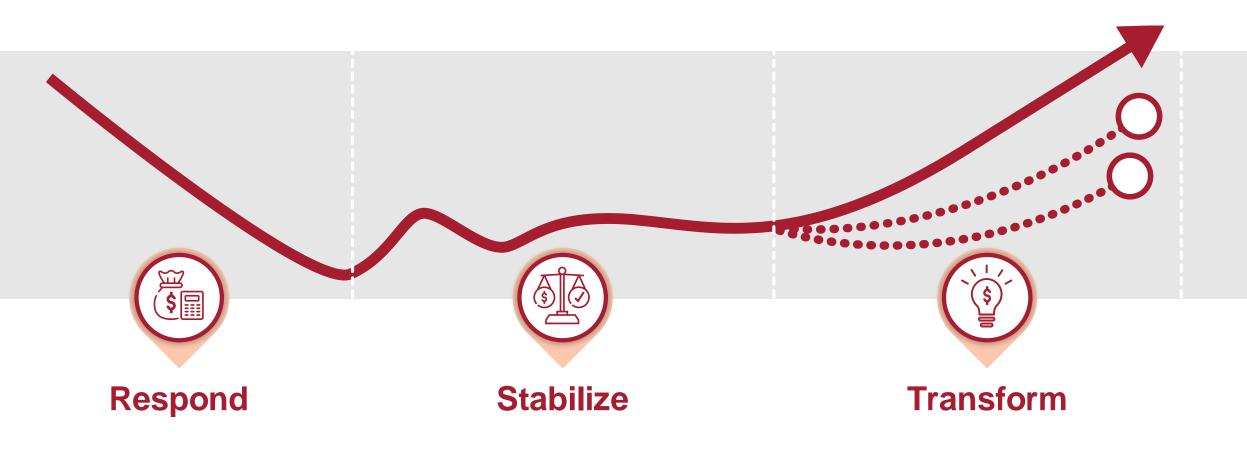
### **Stabilize**

Laying the groundwork for stabilizing the local economy

#### **Transform**

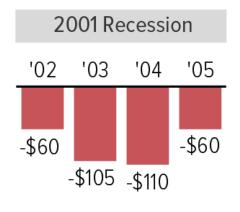
Opportunity to fund new priorities and take your city in new directions

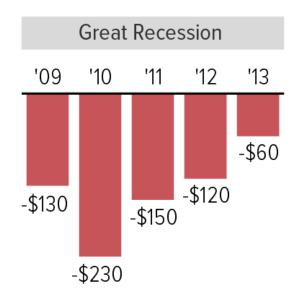
### Local Government is in a Perfect Fiscal Storm



# COVID-19 State Budget Shortfalls Could Be Largest on Record

Total shortfall in each fiscal year, in billions of 2020 dollars

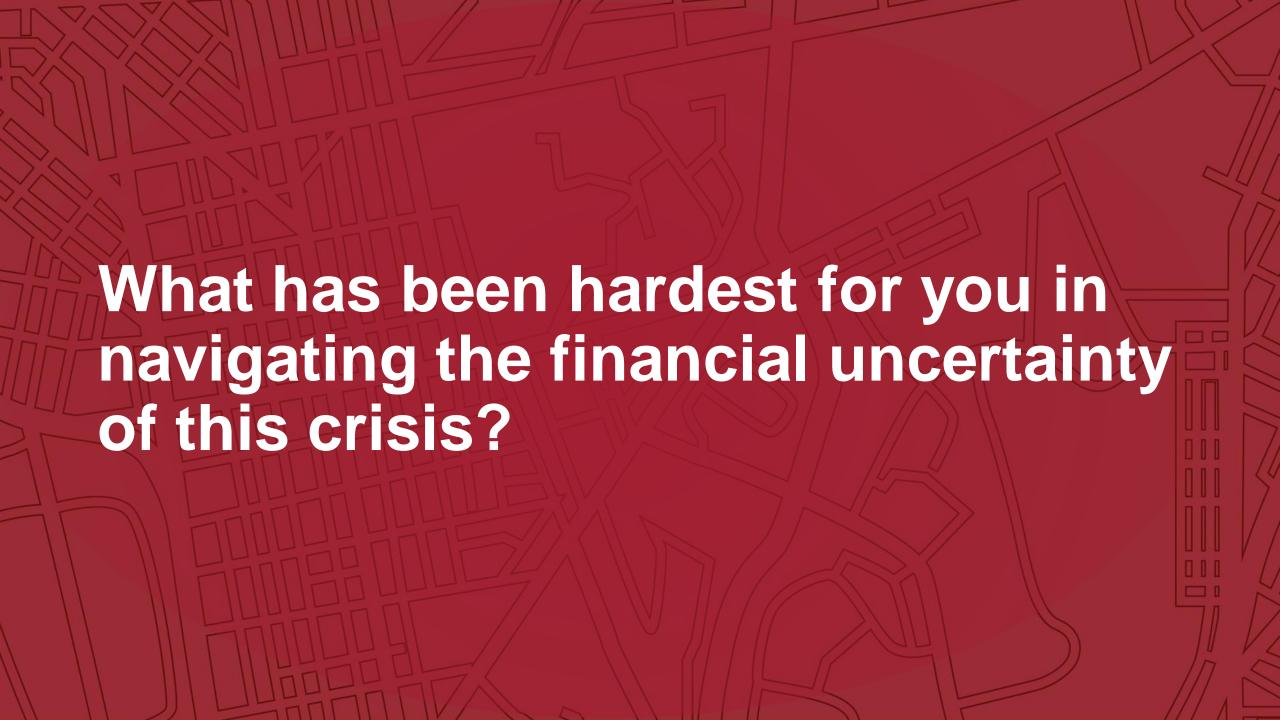






<sup>\*</sup> Estimates based on CBPP calculations using Congressional Budget Office and Goldman Sachs unemployment estimates. Does not reflect use of rainy day funds or federal aid already enacted. Source: CBPP survey of state budget offices (through 2013); CBPP calculations (2020-2022)

CENTER ON BUDGET AND POLICY PRIORITIES | CBPP.ORG



### FY 2020 is bad. FY 2021 will be worse.

No one knows your city as well as you do. You can do this.

- 1. Less local aid from States
- 2. Lower own-source revenues
- 3. New spending needs
- 4. Higher borrowing costs
- 5. Huge uncertainty on duration and depth of crisis

# Respond: Immediate Steps



- Strategic budget cuts using activity-based mindset
- Forecast based on current assumptions
- Ask stakeholders what they need

# Budget cuts are painful.

Shifting to an activity-based mindset allows you to pause, be more strategic.

- 1. Across-the-board cuts are simple, but not strategic
- 2. Departments have their own priorities which may be different from yours
- 3. Lay out activities performed in each department

# **Strategic Cuts:**

### Traditional Budgeting vs. Activity-Based Budgeting

Traditional Budget is line-item

### **Traditional Budget**

Salaries \$ 371,917 Fringes \$ 118,069 Supplies \$ 74,745 Equipment \$ 25,614

**TOTAL** 

\$ 590,345

ABC Budget

#### **ABC** Budgeting

Adult Education \$ 150,600 ESL \$ 220,789 Kids Programs \$ 145,203 Building upkeep \$ 30,000 Book acquisition \$ 43,753

590,345

# **Budget FY 2021: Question Everything**

### Reimagine revenue:

Base assumptions on micro-samples, not history

### Reimagine cost structure:

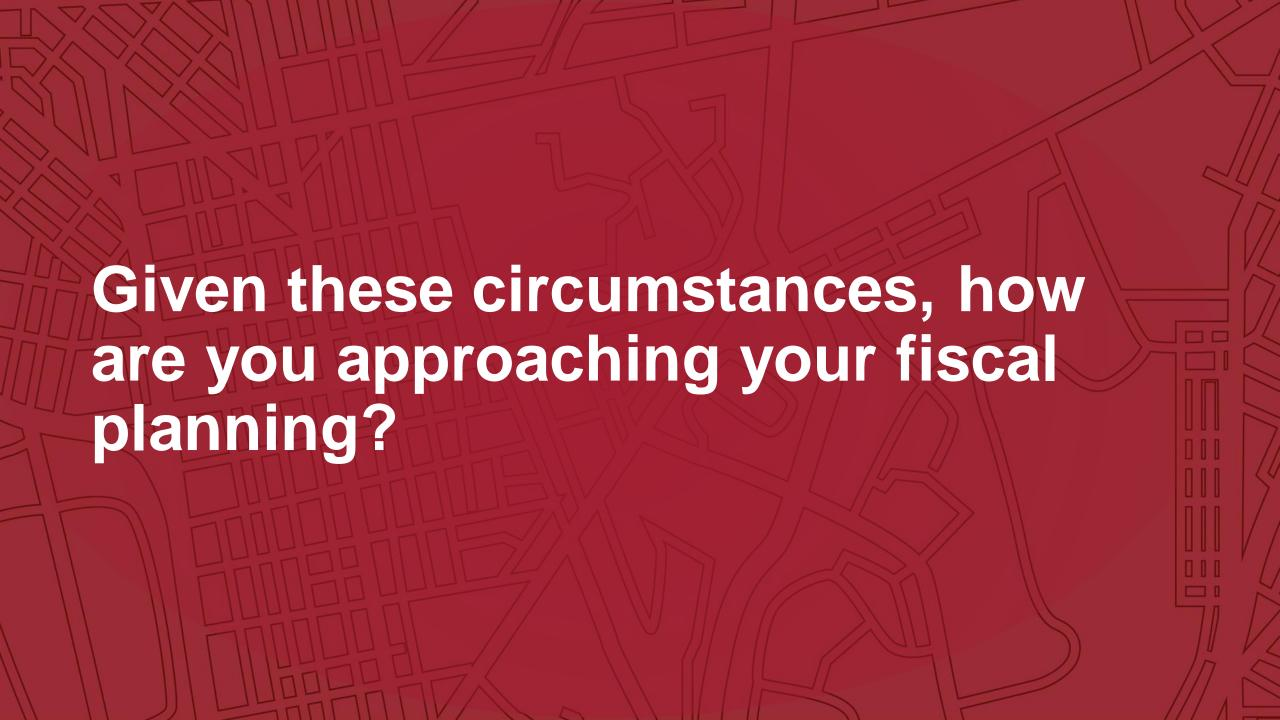
- Ruthlessly cut overheads
- Systematically review all contracts
- Support underserved communities in new ways

# Budget for two scenarios through 2021:

What you expect to happen based upon what you see today.

What is the worst case that can happen based upon what you see today.

Information will change! Update quarterly.



# Stabilize: Proactive Capital Budgeting



### **Tell your story**

# **Engage Investors Actively**

# **Shift cash from Wall Street to Main Street**

- 30-year bonds now 3.5%, may go to 5% when supply goes up
- Investor uncertainty driving muni market
- Differentiate your projects

- Raise awareness of new bond issues with Chamber of Commerce in advance
- Liaise with community banks and investors every quarter

 Ask State Treasurers to seed investment in local community by holding state cash in local banks

# **Transform: New Opportunities**



# Leaner Operating Budget

- Redirect departmental funds to top priorities
- Opportunities to reduce city rents, use telework, shorten workweek, job shares, environmental benefits

### **New Partnerships**

- Regional partnerships established now can be recovery engines
- Relationships with SMEs, community banks

# Preserve Tax Base for the Future

 Infrastructure projects and relationships with community groups, banks and SMES



# Some benefits that emerged after previous pandemics...



**Indoor Plumbing** 



**Sewage treatment** 



**Public Parks** 



**Public Housing** 



**Guaranteed healthcare** (in many countries)

